## **Carolina Invitational Middle School/JV Qualifier**

hosted by Eastside High School 1300 Brushy Creek Road • Taylors, SC 29687

### **Tournament Director**

Jack Kosmicki • jkosmick@greenville.k12.sc.us • (864) 414-0012

- Saturday, January 4, 2013
- Admission \$5 (5 & Under Free)

### **Tournament Details**

- Entry Deadline: Wednesday, January 1, 4:00 PM
- No late entries will be accepted NO EXCEPTIONS.
- Cost –\$7 per entry (This includes scratches & missed weights)
  - Make checks payable to: Eastside Wrestling
  - Payment due at weigh-ins.
- Tournament Format: Double Elimination
- Tournament will be run on 8 mats.
- Eligibility: Grades 7 10 and certified by SCHSL
- Divisions:
  - Middle School (7-8)
    - 0 80,86,92,98,104,110,117,124,131,138,146,154,162,170,185,210,285
  - JV (9-10)
    - o 106,113,120,126,132,138,145,152,160,170,182,195,220,285
- Weigh-Ins: 7:30 am 8:45 am
- Match Times: (3) 1:30 Periods Championship & (3) 1:00 Periods Consolation
- Coaches meeting 8:30 am
- Wrestling Starts 9:00 am
- Awards: Not Permitted for Qualifiers per SCHSL.
- Keep in mind that a varsity wrestler is only allowed 16 dates. There should be no varsity level wrestlers competing in the qualifying tournaments.
- Changes in the tournament will only be made if we made the mistake.

#### **Registration Process**

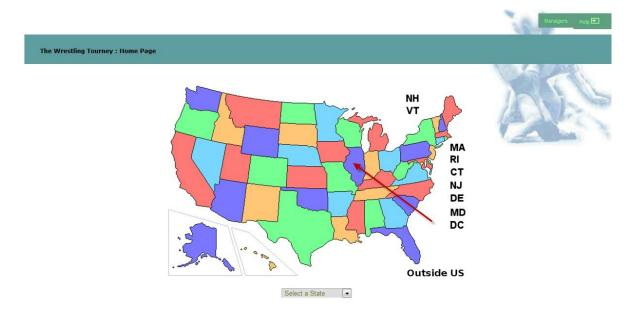
- Registrations will be done online ONLY. No emails for registrations will be accepted. Coaches are solely responsible for making sure that their wrestlers are registered and in their correct weight class.
- Coaches will be sent a registration link, login ID and password.
  - (1) Login per team.
  - See pages 2-6 for detailed instructions.
  - Select the tournament that you wish to register for. They are broken down into separate tournaments. One for middle school and another for JV. PLEASE MAKE SURE THAT YOU PUT THE RIGHT WRESTLERS IN THE CORRECT TOURNAMENT. We will only correct mistakes that are our fault...not yours.
- IF YOU HAVE NOT RECEIVED AN EMAIL CONTAINING YOUR ID AND PASSWORD, PLEASE CONTACT JOHN MITCHELL @ johncmitchell3@gmail.com

# The Wrestling Tourney On-Line Coaches Instructions

The first step for a coach to enter rosters is to login to The Wrestling Tourney On-Line.

This can be accomplished by going to <u>www.TheWrestlingTourney.com</u>.

You will be presented with the following login screen.



Select the state your tournament is located in by clicking on the state from the map or by the drop down at the bottom of the screen.

A list of tournaments in your state will appear. Select the appropriate tournament by clicking on the icon *k* to the left of the tournament name.

The Wrestling Tourney : Select Tournament				
9		Illinois 2011		
5	Select	Name	City	Date(s)
	$\mathbf{k}$	23rd Annual Al Dvorak Memorial Wrestling Tournament	Cherry Valley	03/17/2011
	$\mathbf{k}$	35th Annual Leyden Wrestling Invitationa	Cherry Valley	03/17/2011
	٨	56th Annual Berman Holiday Wrestling Classic	Wrestleville	11/19/2011
		Central High School Invitational	Cherry Valley	11/19/2011
Ζ	1	Clinton Holiday Invitational	Clinton	12/16/2011 - 12/17/2011

You can change the state and year by using the drop downs at the top of the screen. After selecting the appropriate tournament, the following screen will appear showing the selected tournament.



Click on the Coaches tab and the following login screen will appear.

The Wrestling Tourney : Coach Sign In			
Cherry Valley Invitational Sign in ID			
Password			
Cancel Sign in Contact your tournament manager for sign in credentials.			

Your login credentials (Login ID and Password) will be given to you by the host tournament manager. Do NOT contact Preferred Educational Software for login credentials.

Login ID and Password are case sensitive.

If you forget your Login ID and Password, contact your tournament manager.

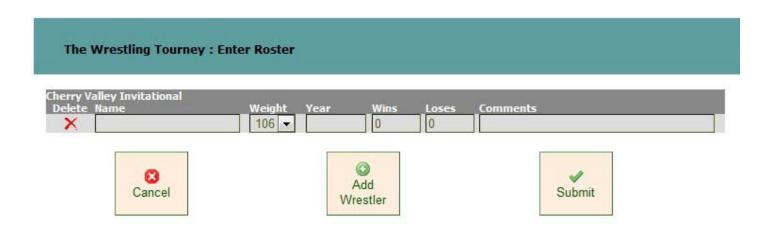
The Wrestling Tourney : Coa	ch Sign In		
Cherry Valley Invitational			
Sign in ID	-		
cotterb			
Password •••••			
Cancel Sign in			

Contact your tournament manager for sign in credentials.

After a successful login, you will be presented with the following screen. Click on the Roster tab to begin entering wrestlers.



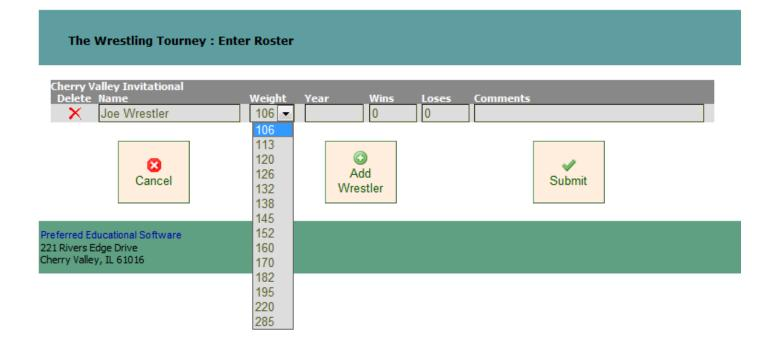
You will be presented with the following screen.



Enter the following information for each wrestler.

Name	Enter by typing First Name space and then Last Name. Do NOT use commas.			
Weight	Depending on how the tournament manager set up roster entry, you will enter the weight class in one of two ways. (See next page for screen shots)			
	Drop Down Select the weight class by clicking on the drop down and selecting the appropriat weight from the pre-selected weights setup by the tournament manager.			
	Free Form	This method may have been selected by the tournament manger. A drop down will not appear. There will simply be a field to enter an informational weight (actual weight).		
Year	Two character field for year in school ie. FR SO JR SR or 09 10 11 12. Your tournament manager may designate how the year should be entered.			
Comments	Informational field that can be used for seeding criteria. The tournament manager will recommend the type of criteria that is needed. Example – ST Q (State Qualifier) ST – 2nd etc			
Wins	Numeric field indicating the number of wins for the wrestler.			
Losses	Numeric field indicating the number of losses for the wrestler.			

# Entering rosters using Drop Down



## Entering rosters using Free Form

The Wrestling Tourney : Enter Roste	r		
Cherry Valley Invitational Delete Name Weight X Joe Wrestler	Year Wins Lose	es Comments	
Cancel	Add Wrestler	Submit	
Preferred Educational Software 221 Rivers Edge Drive Cherry Valley, IL 61016			

Continue entering wrestlers until your entire roster has been entered.

herry V	Wrestling Tourney : Ento					
	Name Rahlwalanan	Weight	Year	Wins 12	Loses	Comments
X	Bobby Jones	106 -	FR	12	2	1st year wrestler
$\mathbf{X}_{-}$	Allen Baker	120 👻	JR	0	0	Sectional qualifier
×	Barry Peters	126 🔻	SR	7	7	
X	Fred Portes	132 🔽		0	0	
	Cancel		Ac Wres			Submit

You can return to this screen at anytime and continue entering your roster. The following options are available from the roster entry screen.

Cancel	Click Cancel to cancel current entries and return to the previous screen.
Add Wrestler	Click Add Wrestler to add an additional wrestler.
Delete Wrestler	Click the following icon $ imes$ to the left of each wrestler to remove him from the list.
Submit	You can click Submit at any time and come back to entering your roster at a later time. You can also come back and make changes up until the specified time indicated by your tournament manager.

### Forgot password?

If you forget your password, contact your tournament manager.

Do NOT call Preferred Educational Software. They will be unable to assist you with this type of issue.